Reception -

Can you do some coin rubbing?

Do you know the value of each different coin?

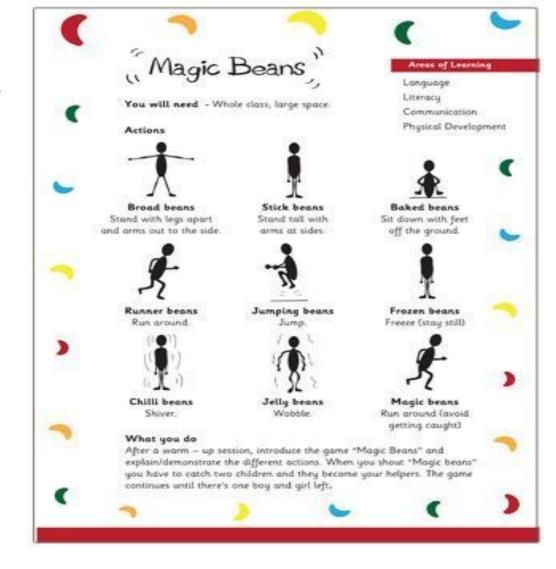




Can you have a go at making a Japanese wind sock (Koinobori.) Maybe you could write instructions for someone else so they can make one.

Here is a fun game to keep you fit.

We play this at school so the children are familiar with it.



You can now log onto phonicsplay.co.uk for free using Username march20

Password home

There are lots of games and resources to support phonics at home.

Phonics; Today we are revising the sound 'ir' as in stir.

•




Can you write a sentence using the words bird and chirp. Remember to use a capital letter, finger spaces and a full stop. Can you practice your letter formation and remember the single sounds you have learnt so far?





Remember to read everyday.



Can you have a go at joining the letter c.

Suffixes

Year 2 Spelling

Adding -ed to the end of a word often puts it in the past tense.

When adding -ed to a root word ending in y (with a consonant before it), first change the y to an i, then add -ed.

Example words:

copied, cried, replied

Example words played, helped walked When adding -ed to a root word ending in e (with a consonant before it), drop the e, then add -ed.

Example words:

liked, waved, baked

When adding -ed to words with one syllable, the last consonant letter of the root word is doubled.

Example words:

patted, hummed, dropped



Now you have learnt the spelling rules for adding -ed endings, can you make these sentences past tense?

I usually play football.


I wave at my friend when I see her.

My Mum will drop me off at school.


Now practise adding -ed endings to some other words and using them in a sentence.

Arithmetic Revision- Addition


29 + 7 =

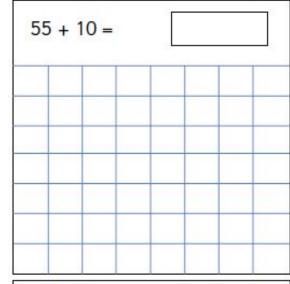


1			



11 + = 34								





Maths – Money.



Mrs Chisman has 3 coins in her pocket. How much money might she have?

There are lots of different possibilities. How many can you find? For Example, I might have 3 pennies, or 2 pennies and a 2 pence coin and so on.

You may find it easier to have the coins to use or you can write down the amounts then add them up. Can you find a strategy to help you find all of the possibilities?

I hope you enjoyed researching Japans Geography and Climate. This week we are focussing on Japanese **Festivals.**

Choose the activities you would most like to do, (or do some of your own) and present them creatively! You can present your work however you like, for example, in the form of artwork, a scrapbook, a PowerPoint.

Suggested activities for Festivals. (Please feel free to do your own if you would prefer.)

- Can you name some of the Festivals that are celebrated in Japan? Write a description of what the festival is about and why they celebrate it.
- Write a diary entry as though you were at one of the Japanese festivals. What did you do there? What did you see? Did you eat any traditional foods?
- Create your own calendar with the Festivals on it.
- Can you find out about the Kodomo No Hi festival? What date is it celebrated? Why is it special? Can you make your own Koinobori (windsock). This link could help you https://www.youtube.com/watch?v=YNcCvGBRdLw
- Research the festival of Hanami. Hanami means 'viewing flowers', but during this festival it generally refers to Cherry blossom.
- Haiku poems are written during the Hanami festival to celebrate the Cherry Blossom. Can you
 write a Hiaku poem about something you are thankful for?
- Hinamatsuri is the Japanese doll festival. Can you design a doll and an outfit for it?



• REMEMBER, you do not have to do all of these in a week, they are just ideas. Have fun.

Some ideas to help you.



Here is an example of a Haiku Poem –

A cloud of cherry blossoms; The temple bell, — Is it Ueno, is it Asakusa?

How many, many things They call to mind These cherry-blossoms!

Very brief —
Gleam of blossoms in the treetops
On a moonlit night.
A lovely spring night suddenly vanished while we viewed cherry blossoms





Kionobori Windsock -





Some examples of how to design a doll for the Hinamatsuri doll festival.

https://www.japan-guide.com/e/e2063.html

https://www.japanspecialist.co.uk/travel-tips/traditional-festivals/