Reception



You could make your own water bottle **Maraca** and use it to play in your own Mariachi band. Using an empty water bottle wrap it top to bottom with masking tape. Fill your bottle with seeds and replace the lid. Decorate it then shake, shake, shake!

Today as part of our algebraic thinking we will be revisiting repeating patterns. Can you go out side and make your own natural repeating patterns.



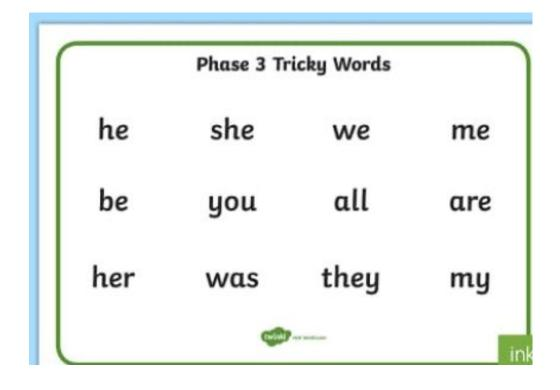


Now cut our some coloured shapes and make your own repeating patterns picture. Can you name the shapes you have used?



What do you think micky mouse is saying? Can you act out what you think he is saying the write it down as a full sentence?

Phonics;



Remember there are lots of games you can access on Phonics play for free at the moment to support phonics learning.

Username: march20

Password: home

Today I would like you to practise these tricky words. Can you read them all?

Then try and write them. You can write the in the mud with a stick or you could use chalk to write them outside.

Remember to read everyday.



Can you practise forming letters?



Spelling Challenge! 'OI' and 'OY' Words

LOOK, COVER, WRITE

Practise spelling these challenging words.

If you make a mistake, correct it and try again.

LOOK (WRITE /	WRITE 🔏	WRITE A
1. oil			
2. join			
3. coin			
4. point			
5. soil			
6. boy			
7. toy			
8. enjoy			
9. annoy			
10. cowboy			

Use the rule you leant yesterday to learn these spellings.

You can ask someone to test you at the end of the week.

English. Using your knowledge of speech marks today I would like you to have a go at writing your own speech for each of the characters. Remember to try not to use said!

A reminder of the rules...

- Put speech marks around the words being spoken.
- Use a capital letter when a new person begins to speak.
- Punctuate the speech before closing speech marks.
- Start a new line for each new speaker.







You could try drawing your own characters

And writing some speech for

WISSING INTUINELS

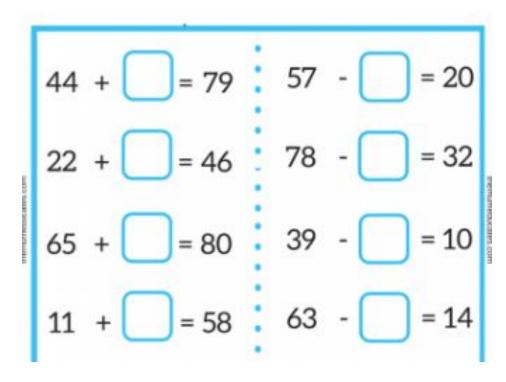
Can you fill in the missing numbers? Use your number line to help you.

Challenge 2

Missing Numbers

Can you fill in the missing numbers? Use your number line to help you.

Challenge 3



Extension

Can you write some of your own Missing number addition sentences?

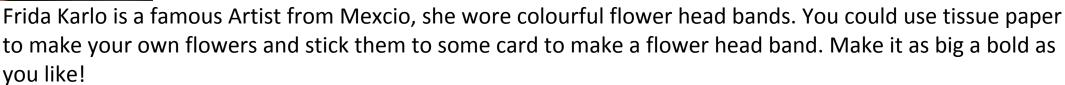
Over the next 4 weeks, for your topic work, you are going to be completing a project about Mexico! Everyone in the school is doing the same project so that if you have siblings, then you can all do similar activities and teach each other things. Activities will be posted weekly with a particular focus. Choose the activities you would most like to do and present them creatively! You can present your work however you like, for example, in the form of artwork, a scrapbook, a PowerPoint.

Suggested activities for Art and Craft (Please feel free to do your own if you would prefer.)



You could make your own water bottle **Maraca** and use it to play in your own Mariachi band. Using an empty water bottle wrap it top to bottom with masking tape. Fill you bottle with seeds and replace the lid. Decorate it then shake, shake, shake!

RIDA FLORAL HEADBAN





https://tinkerlab.com/how-to-make-a-gods-eye-craft/ Gods eyes originally came from Huichol people of Central Northwest Mexico and were created as protective and spiritual symbols. Using wool and 2 sticks tied together you can weave your very own. You can have a look at the link to help you.

Can you create your own Mexican Folk Art. Take a piece of card and stick string to it to create a pattern. Then cover it with Tin foil. Press down the foil to reveal the pattern underneath. Then using felt tips colour each section to create some beautiful art.

- https://feltmagnet.com/crafts/mexican-crafts-2 Have a look at this website for some more Ideas.
- REMEMBER, you do not have to do all of these in a week, they are just ideas. Have fun.